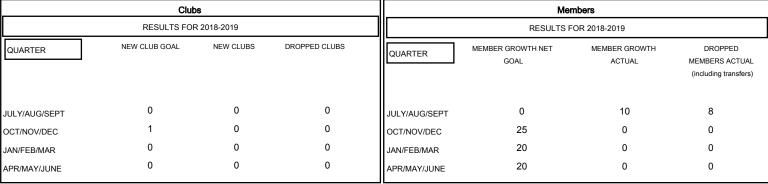


# MONTHLY MEMBERSHIP PROGRESS REPORT

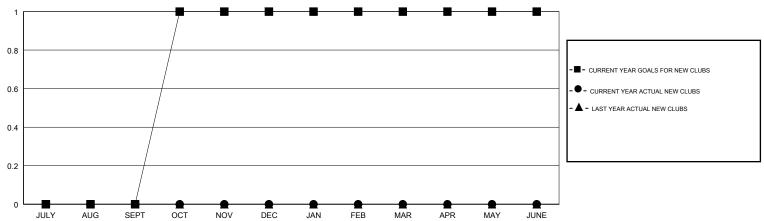
## District 201W2

Results as of: 07/31/2018

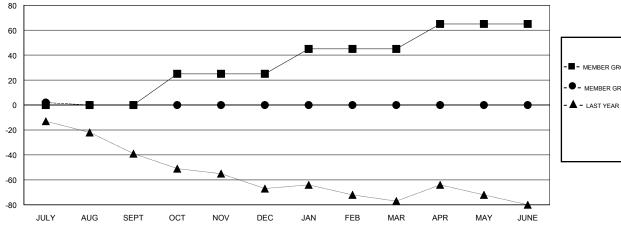
# GMT: ANN ELDRIDGE LOCATION AUSTRALIA GMT CA



#### GOALS AND ACTUAL NEW CLUBS CUMULATIVE



## GOALS AND ACTUAL MEMBERS CUMULATIVE



-■- MEMBER GROWTH NET GOAL	
- ● - MEMBER GROWTH ACTUAL	
- ▲ - LAST YEAR MEMBERSHIP ACTUAL	

DROPPED CLUBS: 0	
DROPPED MEMBERS	
DECEASED	0
CLUB CANCELLED	0
OTHER	8
TOTAL	8

6 CLUBS OF 62 ADDED 1 OR MORE	GENDER DISTRIBUTION	
NEW MEMBERS	MALE FEMALE	942 (67.82%) 447 (32.18%)
	Women Percentage Fiscal Year Goal: 38%	

CLICK HERE FOR CUMULATIVE

MEMBERSHIP DATA

TOTAL FAMILY UNIT MEMBERS

248

FAMILY MEMBERS PAYING HALF
DUES